

IMDA ONLINE USER GUIDE

VIDEO GAMES DECLARATION

Updated 29 Apr 2019

Page 1 of 38

Contents

		PG
1.0	Introduction	3
	1.1 Video Games Classification	3
	1.2 Service Standards & Fees	10
	1.3 New users on IMDA Online	10
2.0	How to use IMDA Online to submit Master Copy Video Game ('GA' Submission)	11
	2.1 Log in with your company's particulars	11
	2.2 Search for a title to check if your game has been classified	13
	2.3 Making an 'GA' submission (game was not found in the search)	13
	2.4 Making a submission when the game has already been classified / found in the search	21
3.0	Status Enquiry on Video Game Submission	25
	3.1 Log in with your company's particulars and entering your in-receipt number	25
	3.2 Online payment using eNETS	27
4.0	Search for title on Video Games Classification Database	31
-	Annexes	33
	Annex A – Video Game Submission Guidelines Annex B1 – Mature 18 Label Sample	33 35
	Annex B2 – Advisory 16 Label Sample	36
	Annex C – Affixing Labels: Excerpt from 'Films (Classification and Licensing) Regulations 2019' sub-legislation	37

1.0 Introduction

This document serves as a guide for a video game distributor or publisher to use the IMDA Online system to:

- Declare Master Copy 'A' video games for classification (GA)
- Search for and verify the rating of video games
- Perform status enquiry for submissions; and

1.1 Video Games Classification

The Classification System covers:

- All games that are to be distributed in Singapore in physical media or any form of physical storage. These include but are not limited to games for the following platforms:
 - Windows PC
 - Macintosh
 - Playstation 4 / Playstation 4 Pro / Playstation 5
 - PlayStation Vita
 - Xbox One / Xbox One X / Xbox Series X/S
 - Nintendo Switch
 - Nintendo 3DS / New Nintendo 3DS
 - Others
- Installation discs of Massively Multiplayer Online (MMOs) games that are for distribution.

The Classification System does not cover:

- Games that are only available via Internet download
- Arcade video game machines¹
- Software used primarily for business, scientific, educational or accounting purposes

¹ Arcade centre operators and importers should use the 'Declaration for Interactive Software' eservice on the IMDA Online e-services page to declare their arcade machines.

The Video Games Classification framework adopts a co-regulatory approach:

- Distributors declare games using IMDA Online and answer a questionnaire to highlight the content of a game. IMDA will selectively request for rating materials when required.
- Once IMDA verifies and approves the submission, you can proceed to distribute the game.
- Video games that contain classifiable elements will be rated Advisory 16 or Mature 18, and will need to be affixed with the corresponding rating labels and consumer advisory.
- Exempt video games need not be affixed with any labels, upon furnishing the required information to the Authority. These are 'General' games that do not contain depictions of content elements that fall within Advisory 16 or Mature 18 ratings.
- Video games with materials that exceed the content standards of the M18 rating will be refused classification.
- The detailed content standards can be found in the Video Game Classification Guidelines, which is made available on the IMDA website.

Classification Ratings

Video Games Classification comprises of two ratings:

M18 or M18

Mature 18 (M18)

Rating Marking

Sample of M18 Rating and Consumer Advice Label

VIOLENCE AND NUDITY

Advisory 16 (ADV16)



Rating Marking



Sample of ADV16 Rating-cumadvisory Label

Mature 18 (M18) rating:

M18

- Games that contain mature themes, realistic depictions of violence, drug use, nudity, sex and frequent use of strong coarse language, will be classified M18.
- M18 is a restricted rating. Such games are only suitable for those aged 18 years and above, and distributors must ensure that they are not distributed to those below the age of 18.
- The exterior packaging of M18 games must be affixed with a self-printed M18 rating label² and consumer advice label. The M18 rating marking can be in original specified colour or black-&-white. (see page 6 for example)
- The consumer advice highlights the contentious element(s) for which the rating was given. The label should be clear and legible. You may download a sample of the M18 rating label from the IMDA website.

Advisory 16 rating:

- Advisory 16 games may contain moderate depictions of violence, implied sexual activity, nudity without details, coarse language, horror elements and incidental depictions of illegal drug use that is unrealistic.
- ADV16 is an advisory rating. Such games are only suitable for those aged 16 and above.
- The exterior packaging of ADV16 games must be affixed with the selfprinted ADV16 rating-cum-advisory label³, which comprises the rating marking and the consumer advisory "Suitable for 16 & Above". (see page 6 for example)
- The affixed label should be clear and legible. You may download a sample of the ADV16 rating label from the IMDA website.

For box-sets, compilations, collections


- Box-sets, compilations or collections that contain more than 1 game title bundled together in a single packaging will only carry a single rating label that bears the highest rating amongst the packaged games.
- Consumer advice need to be indicated clearly for each M18 and ADV16 title included in the box-set (see page 7 to 9 for examples)

² Serialised M18 rating labels issued by IMDA prior to implementation of self-printing may still be used on games in circulation and already affixed with such labels.

³ Age Advisory games (i.e. those approved before 29-Apr-2019) can continue to use the Age Advisory label or the ADV16 rating label.

Example of an M18 rating label with consumer advice

* for illustrative purpose only



Example of an Advisory 16 rating-cum-advisory label

* for illustrative purpose only



Examples of a box-set with single highest rating label and consumer advice for each title

* for illustrative purpose only

Example 1: Multiple M18 games



Examples of a box-set with single highest rating label and consumer advice for each title

* for illustrative purpose only

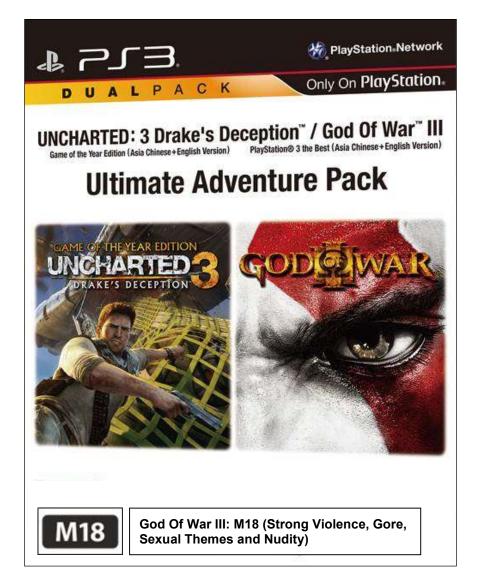
Example 2: M18 game + ADV16 game



Examples of a box-set with single highest rating label and consumer advice for each title

* for illustrative purpose only

Example 3: M18 game + General game



For box-sets where the highest rating is Advisory16, only the ADV16 label needs to be affixed on the front cover of the game.

1.2 Service Standards & Fees

Processing Time

Declarations for exempted video games, which IMDA does not require any submission of rating materials, will be verified within 2 working days.

For games with mature elements, or which IMDA requests materials for content assessment, the submission will be approved within 10 working days, <u>from when all required materials have been provided</u>.

For games submitted under priority request (i.e. Premium Service), the submission will be approved within 5 working days, <u>from when all required materials have been provided</u>. Premium Service submissions will only be accepted when detailed rating materials (i.e. documents, scripts and gameplay video) are provided.

The Video Games Submission Guidelines lay out the requirements regarding rating materials typically requested by IMDA for assessment (refer to Annex A).

Fees

Fees are applicable to games that are classified as M18, refused classification or prohibited:

- Standard Service
 - Classification fee \$50
 - Processing time Up to 10 working days
- Premium Service
 - Classification fee \$200
 - Processing time Up to 5 working days

1.3 New Users on IMDA Online

Users must be authorised under their company's Corppass in order to sign in and access IMDA Online for video game declarations and related functions.

Once authorised, you may first login with your Singpass, which then automatically validates with Corppass to sign you in to IMDA Online.

2.0 Master Copy Video Game ('A' submission)

'A' refers to the first or master copy of a game that the company submits to IMDA for approval.

2.1 Log in with your company's particulars

Step 1:

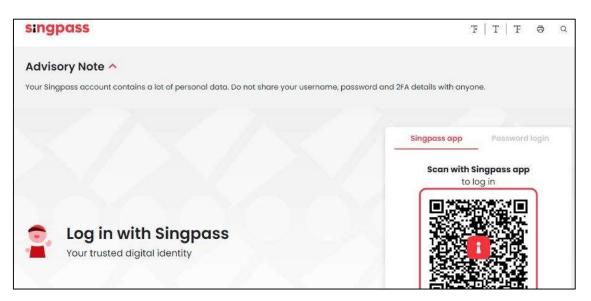
Log on to the IMDA website at

http://imdaonline.imda.gov.sg/OnlineServices/indexInet1.aspx, scroll down to the 'Video Game Classification Services' section and click on '**Submission of** Master Video Games ('GA')'

ARTS ENTERTAINMENT CLASSIFICATION FOR CAT 1 OR AD-HOC PUBLIC ENTERTAINMENT LICENCE	
FILM CLASSIFICATION FOR PUBLIC EXHIBITION	Video Game Classification Services
FILM CLASSIFICATION FOR DISTRIBUTION	
FILM CLASSIFICATION FOR PUBLIC EXHIBITION	Submission Of Master Video Games (GA)
FILM CLASSIFICATION FOR DISTRIBUTION NON PROFIT	Submission of the first or master copy of a video game
REGISTERED CONTENT ASSESSOR (RCA) SUBMISSIONS	8
VIDEO GAME CLASSIFICATION SERVICES	
PUBLICATION SUBMISSION	Status Enquiry On Video Game Submission
	Enquiry on the status of an application that has been submitted to IMDA. Applicant may use the In-Receipt Number for enquiry.
	8

Step 2:

Log in using Singpass, which automatically validates with Corppass to sign in.



Step 3:

Confirm your business particulars and click on **'Confirm and Submit'** to proceed. At this point you can update the email address field to permanently change the list of authorised personnel to receive the classification decision email alert.

ompany ID/Organisation ID : *	MDA001	(Please Enter ACRA or BR No.)	
ompany Name :	MDA - MEDIA DE	VELOPMENT AUTHORITY TEST ADD	
lock No. : *	45		
treet Name ; *	KADAYANALLUR	STREET	
loor No. :	007		Update mailing list of
Init No. :	11		authorised personnel to
ong Unit No. :			receive notification of the classification decision
uilding Name :	URA CENTRE EA	IST WING	
ostal Code : *	069118	,	
lephone No. : *	12345678		
ax No. :	12345678		
mail : *	- International Annual An	TOR.COM.SG:CDE@DISTRIBUTOR.COM.SG	
	Multiple emails mu	ust be separated by semicolon(:)	Click on 'Confirm and Submit' to proceed
ALERT - Any changes to the eedback or in writing.	email field will b	e saved permanently. If you wish to up	pdate other retails, please submit your request to IMDA via

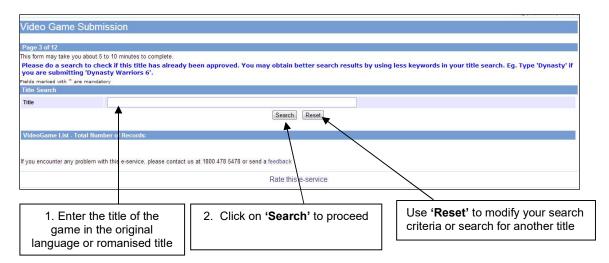
2.2 Search for a title to check if your game has been classified

Step 1:

Before you can make a declaration for your game, you need to perform a search to check if the game that you are submitting has already been classified. If the game has not been classified, you are required to make an 'A' submission.

Enter the name of the game in the '**Title'** field. Next, click on the '**Search'** button to commence the search. You may use the '**Reset'** button to clear the search field to begin a new search.

Romanised title – the title in romanised characters for a game of non-English origin (e.g. a game with a Chinese or Japanese title).



2.3 Making a Master Copy 'GA' submission (game was not found in the search)

Step 1:

After searching for your game title and no record has been found in the database (your game has not been classified), click on **'This is a New title...'** to proceed.

If the game title that you wish to declare can be found in the database, proceed to section **2.4 'Making a submission when the game has already been classified** / found in the search database'.

Video Game	e Submission
Page 3 of 12	
This form may take	you about 5 to 10 minutes to complete.
	arch to check if this title has already been approved. You may obtain better search results by using less keywords in your title search. Eg. Type 'Dynasty' if ting 'Dynasty Warriors 6'.
Fields marked with *	are mandatory
Title Search	
Title	Zero Hero
	Search Reset
VideoGame List	- Total Number of Records: 0
No record(s) fo	pund.
	This is a NEW title and is not listed above. Click to declare the NEW title
lf you encounter any	y problem with this e-service, please contact us at 1800 478 5478 or send a feedback
	Data this is series
	Rate this e-service
	Click 'This is a NEW title'

Step 2:

Next, confirm if your software can be exempted. Software that is used for business, scientific, educational or accounting purposes do not require a declaration. Check **'Yes'** or **'No'** accordingly and click on the **'Continue Submission'** button to proceed.

Video Game Submission		
Page 4 of 12		
Please answer the following question		
Is your title or software intended for any of the following purposes? O Yes O No		
- Business (eg. Word processing, presentation, graphics design)	2. Click on 'Continue Submission'	
Scientific usage (eg. software used for research purpose) Education (e.g. training instructions, lessons or encyclopedia)		
-Accounting 1. Check 'Yes' or 'No'		
Continue Submission		

If your answer is **'Yes'** to the above question, then you need not submit your software for classification and this screen will appear:

	Singapore Government Integrity - Service - Excellence
	Last Updated On : 26 Dec 2013 FAQ Feedback Home
System Messages	
system messages	
No submission is required for this title. Thank you	u for using the system.

Step 3 (Entering game info, Part 1 – General Details):

If you answered **'No'** to the question in Step 2, the below screen appears. Fill in the required game information and click **'Continue Submission'** to proceed to the next step. You can upload documents as attachments here for IMDA's review.

Fields marked with ¹⁶ are mandatory		
Page 5 of 12		
Title Details		
Title *		
Romanised Title * (eg. Game title in English alphabets) Publisher /Developer*		
Region*	Asia 🔻	
Year of Release*		
Import Make	Import •	
Have you played the game?	©Yes ♥No	
Have you viewed the gameplay/graphi	cs of the strongest content/element that is in the game? OYes INO	
Platform: (Please select the platform(s	s) you are submitting)	
Platform *	Macintosh	
	Nintendo 3DS	1. Fill in the required
	New Nintendo 3DS	
	Nintendo Switch	game information
	Nintendo Wii U	
	PC	
	Sony Playstation 3	
	Sony Playstation 4	
	Sony PS Vita	
	Xbox 360	
	Stox One	
	Stox One X	
	Others, please specify	
Attachments	8	_

Step 4 (Entering game info, Part 2 – Game Genre and Sub-Genre):

Select the game genre (a maximum of two is possible) and sub-genres and click **'Continue Submission'** to continue.

Page 6 of 12			
Fields marked with * are mandatory			
Genre:* (Select Maximum 2)			
C Action	 Espionage/Stealth First Person Shooters Other Platform Shooter Survival Horror 	Adventure	 Fantasy Futuristic Historic Modern Other
🔲 Fighting	 Beat-Em-Up Hack & Slash Other 	Puzzle	
Racing	 Arcade Racing Futuristic Racing Kart Racing Motorcycle Other Rally Racing Simulation Racing 	Role Playing Games (RPG)	 Fantasy Futuristic Historic Modern
Simulation	 Flight Simulation Life Simulation Other Virtual Pet 	C Sports	
Strategy	© Real-Time Strategy © Turn-Based Strategy Select the game ge 'Continue Submis		 Arcade Game Board Game Card Game Casino Game Game Compilation Mini Game Collection Music/Rhythm Game Other
		Continue	Submission
	3	11. J (C-1000)	

Step 5a (Entering game info, Part 3 – Ratings by Other Ratings Board): Please enter the ratings by other ratings board (if available) accordingly and click 'Continue Submission' to proceed to the next step.

Note: if you had previously submitted a copy of the game in a different language/region, click **'Yes'** and provide the in-receipt number (IR) – see screenshot in Step 5b. Otherwise, select **'No'** and proceed.

Page 7 of 12				
Fage 7 of 12				
	ubmitted a different language/region version of this	aame? Ve	as o No	
		game: ore	A	
Rating by other ratings board: ESRB Rating:			↑	
Consumer Advice		500	Characters Left	
PEGI Rating:				
Consumer Advice				
		500	Characters Left	
ACB Rating:				
Consumer Advice				
		<i>4</i> 500	Characters Left	
CERO Rating:				
Consumer Advice				
		500	Characters Left	
Others, please specify:	No rating available			
		500		
			Characters Left	
Note : Fo	ollowing special characters are not allowed in Consum		<", " > ", " & ", " (", ") " ," { ", " } "and "	% "
	Continue S	ubmission		
		4		
	2. Click 'Continue		Select 'Yes' or 'No' to a	
	Submission' to proceed	p	revious submission in	
	Submission to proceed		other language/version	

Step 5b: Note - if you have previously submitted a copy of the game in a different language/region, click **'Yes'** and provide the **in-receipt number (IR)**

Please provide IR No:*		
Rating by other ratings boar	d:*	
ESRB Rating:		
Consumer Advice		
		500 Characters Left
PEGI Rating:		
Consumer Advice		
		500 Characters Left
ACB Rating:	-	
Consumer Advice		
		500 Characters Left
CERO Rating:		
Consumer Advice		
		500 Characters Left
Others, please specify:	No rating available	
		Characters Left
Note : I	Following special characters are not allow	ed in Consumer Advice: " < ", " > ", " & ", " (", ") " ," { ", " } "and " % "
Continue Submission		

Step 6 (Answer Content Questionnaire):

After you have clicked on **'Yes'** or **'No'** in the previous screen, you will be required to answer a series of 4 questions. The number of questions you have to answer depends on the game's content. Incorrect or false declaration of the content may lead to delays in the classification process, as IMDA will then request for full rating materials to verify the declaration when in doubt.

Click on **'Continue Submission'** to proceed each time you answer a question. You may click on **'Read More'** for more info on the terms that are used in the questions.

Q1

Page 8 of 12	
Fields marked with * are mandatory	
Description of the game:*	Q1. Does the game contain any of the following materials? * OYes ONo
	- Gambling (Read More)
	- Religious content / elements (Read More)
	- Terrorism (Read More)
	- Politics (Read More)
	Continue Submission

Q2

Page 9 of 12	
Fields marked with * are mandatory	
Rating Related Questions (Cont.):	Q2. Does the game contain any of the following materials? O Yes No
	- Material which may undermine national interest(Read More)
	- Material which is likely to offend a race or religion in Singapore (Read More)
	- Material that deals with alternative lifestyle, depict sexual violence, explicit sexual activity, or deviant sexual activity (Read More)
	- Material that depicts criminal activities with clear instructional details (Read More)
	- Material which depict sadistic and cruel violence to human-like characters (Read More)
	- Exploitative nudity(Read More)
	- Instructive details of consumption of illegal drugs or content that encourages drug use (Read More)
	Continue Submission

Q3

4 •	
Page 10 of 12	
Fields marked with * are mandatory	
Rating Related Questions (Cont.):	Q3. Does the game contain any of the following materials? ⊚Yes ⊘No
	- Content that requires the player to engage in illegal activities or play the role of a criminal, but does not have instructional details (Read More)
	- Depictions of realistic violence such as killing or causing serious injury to human-like characters (Read More)
	- Materials which depicts sexual activity (Read More)
	- Non-exploitative nudity or materials which could be sexually titillating (Read More)
	- Strong and frequent coarse language (Read More)
	- Realistic depiction of frequent illegal drug use (Read More)
	Continue Submission

Q4

Page 11 of 12					
Fields marked with * are mandatory					
Rating Related Questions (Cont.):*	Q4. Does the game contain any of the following materials ? O Yes O No				
	- Depictions of moderate violence such as killing or causing injury to human-like characters (Read More)				
	- Images or words that imply sexual activity (Read More)				
	- Nudity in a non-sexual context (Read More)				
	- Depictions of materials which could be mildly suggestive (Read More)				
	- Some coarse language (Read More)				
	- Depiction of drug use (Read More)				
	Continue Submission				

Depending on your answers to the questions, you will encounter either Scenario 1 or 2.


Step 7-1A (Scenario 1):

After you have answered the questions and your game **does not** contain mature content, you will be led to this screen. Tick the **<u>declaration box</u>** and then click on the **<u>submit button</u>** to proceed.

Title Defaits Romanized Title Also Known As Publisher Developer Year of Release Region Code	ZERO HERO ZERO HERO ZERO 2008	
Also Known As Publisher Developer Year of Release	ZERO HERO ZERO	
Publisher Developer Year of Release	ZERO	
Year of Release		
	2008	
	ASIA	
Plattorn	XD0x 360	
	2. Click on ' Submit' to proceed	
	/	
pplication form is true and correct and I ar	m aware that legal action may be taken against me if I had knowingly p	provided fai
	Platform on box	

Step 7-1B (Scenario 1):

Next, you will see the summary page which you can print for your records. You should save an electronic copy or print a hard copy for reference. IMDA may selectively notify you to submit rating materials for assessment. Otherwise, the submission will be processed and the rating decision will be emailed to you within 2 working days.

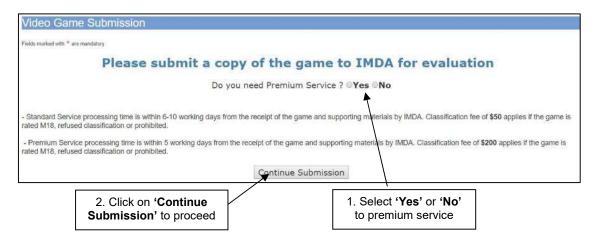


Step 7-2A (Scenario 2):

If your game contains mature content, you will be asked to submit rating materials or a copy of the game for evaluation (see screenshots below).

If you wish to use the Premium Service*, select the **'Yes'** button and then click **'Continue Submission'** else click **'No'** and click **'Continue Submission'**.

* Premium Service will be rejected if applicants are unable to provide full rating materials (pertinent content video, detailed submission documents and/or script)



Step 7-2B (Scenario 2):

Next, check the box to make your declaration and then click on 'Submit'.

00211	A MALAA A A MALA		
itte	Title Detaits		
ATURE GAMES	Romanized Title Alse Kusown As Publisher Developer Year of Release Region Code Platform	MATURE GAMES MATURE GAMES ADULTINC 2007 ASIA Xbox 360	
ifermation. agree that in any legal proceedings, I shall not dispute		m aware that legal action may be taken against me if I f latements, confirmations, records, acknowledgments, a	
nformation.		latements, confirmations, records, acknowledgments, a	
nformation. agree that in any legal proceedings, I shall not dispute	the authenticity or accuracy of any s	latements, confirmations, records, acknowledgments, a	

Step 7-2C (Scenario 2):

Finally, print this page for submission to IMDA. Your declaration has been successful and you are required to submit rating materials to IMDA for evaluation.

Receipt Details			
In-Receipt No.	GA-08044000158L	Title	MATURE GAMES
Year of Release	2007	Publisher Developer	ADULTINC
	ime play (optional) hich will help IMDA to assess th		scription of video game (optional)
Video recording of gi Any other materials v	ime play (optional) hich will help IMDA to assess th		scription of video game (optional) he(s) at the IMDA counter within the riext working day after

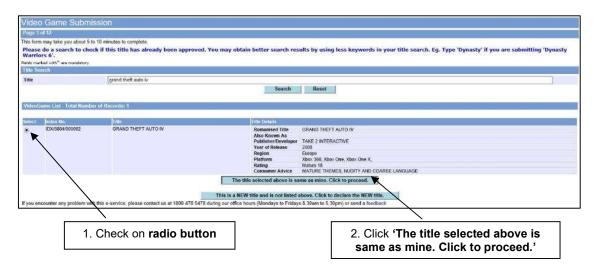
2.4 Making a submission when the game has already been classified / found in the search

There are 3 scenarios if a game you are submitting is already classified:

- 1. Game classified M18 refer to steps 1A to 1B
- 2. Game classified Advisory 16 (or Age Advisory) refer to steps 2A to 2B
- 3. Game is generally suitable for all refer to steps 3A to 3B

Step 1A (Scenario 1 – if the game has already been rated M18):

Check on the radio button and click on 'The title selected above is same as mine. Click to proceed.'



Step 1B (Scenario 1 – if the game has already been rated M18):

For a game which has been rated M18, you will see the message below. Please follow the instructions to affix the corresponding label on every copy of the game. You can download a sample of the M18 label from IMDA's website. A copy is included in Annex B1 for reference.

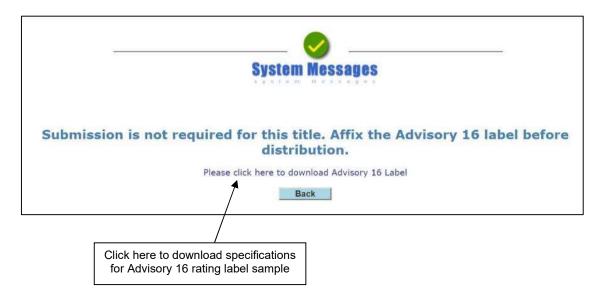


Step 2A (Scenario 2 – game has already been rated ADV16 / Age Advisory: Check on the radio button and click on 'The title selected above is same as mine. Click to proceed.'

/ideo Game SL Page 3 of 12 his form may take you ab		to complete.		
	ynasty' if you a	title has already been ap re submitting 'Dynasty V		obtain better search results by using less keywords in your tit
itle Search	- Marine and a second se			
litle	TEST6			
			Search F	leset
ideoGame List - Total	Number of Record	la: 1		
rueoGame List - Iotai	Nomber of Record	15. 1		
elect Index No.	Title		Title Details	
IDX/1902/000021	TEST6		Romanised Title	DFDF
 VARIANCE CONTRACT 			Also Known As	
R,			Publisher/Developer	
$\mathbf{\lambda}$			Year of Release	2019
\mathbf{X}			Region Platform	Asia Macintosh
			Rating	Advisory 16
			Consumer Advice	Suitable for 16 & Above
		T 1 - +1+1 + + + + +	katol contractor interesting of the	
		The title selected	above is same	as mine. Click to proceed.
	1			
	T	his is a NEW title and i	s not listed abo	ve. Click to declare the NEW title.
	om with this a same	a place context is at 1900 41	70 5470 during out offi	ce hours (Mondays o Fridays 8.30am to 5.30pm) or send a feedback
ton encounter any proc	ent with this e-servi	e, please contact us at 1000 41	0 J470 danny our on	ce nours (wondays in Fridays o Joannio J. Jopin) or send a reedulack
				<u>_</u>
	<u>\</u>			· · · · · · · · · · · · · · · · · · ·
1. Ch	neck on rad	io button		Click on 'The title selected above is ame as mine. Click to proceed.'

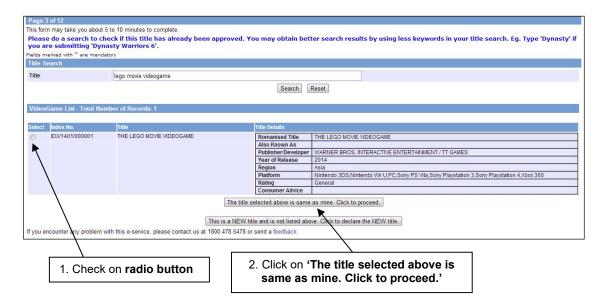
Step 2B (Scenario 2 – game has already been rated ADV16 / Age Advisory:

For a game which has been given the Advisory 16 rating (or Age Advisory), you will see the message below. Please follow the instructions to affix the corresponding label on every copy of the game. You can download a sample of the ADV16 label from IMDA's website. A copy is included in Annex B2 for reference.



Step 3A (Scenario 3 – game is General):

Check on the radio button and click on 'The title selected above is same as mine. Click to proceed.'



Step 3B (Scenario 3 – game is General): For a game which has not been given any rating but is approved by IMDA, you will see the message:

	System Messages
Submission is	not required for this title. You may proceed to distribute it.
	Back

3.0 Status Enquiry on Video Game Submission

Use this option to find out the status of your video game submission.

3.1 Log in with your company's particulars and enter your in-receipt number provided

Step 1:

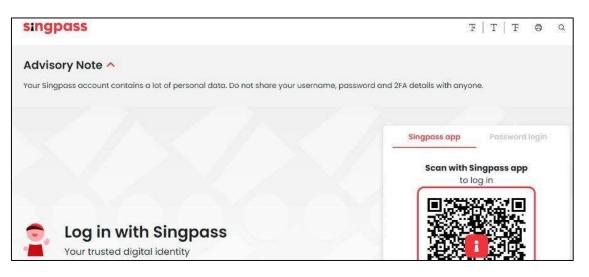
Log on to the IMDA website at

http://imdaonline.imda.gov.sg/OnlineServices/indexInet1.aspx, scroll down to the 'Video Game Classification Services' section and click on 'Status Enquiry on Video Game Submission'



Step 2:

Log in using Singpass, which automatically validates with Corppass to sign in



Step 3:

Enter your particulars (Registered Login ID) and the in-receipt number that was generated when you submitted your declaration for the game.

If you have not made an 'A' submission for the game, refer to section **2.0 'How to use IMDA Online to submit a Master Copy Video Game'** for the step-by-step process.

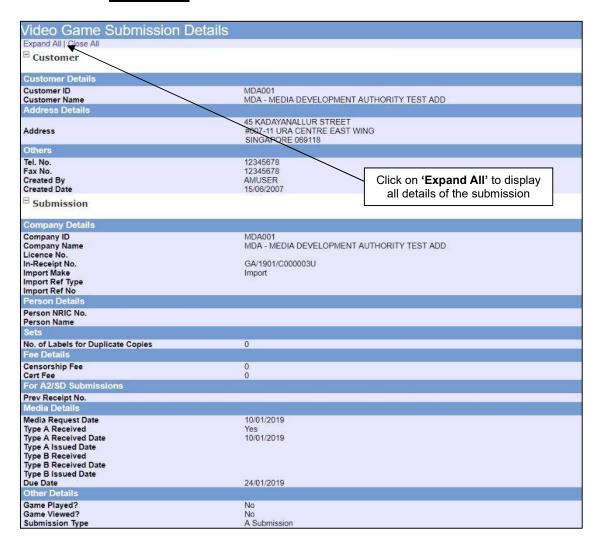
Submissio	on Enquiry Searc	h		Pending Payments
Status Enquiry on Vide	o Game Su	ubmission		
ields marked with [#] are mandatory Search				
Select Login Type * Login ID * In-Receipt No. *	1	Organisation (I	✓ Enter Registered Log	gin ID/ACRA Number)
/ideo Game Submission List - Tota				Search
	a number of Nec	orus,		
1. Key in Registered L	ogin ID	2. Key in the I (IR) number g for the subr	generated	3. Click on the 'Search to procee

Step 4:

The screen will display the title and the status information. Click on the **in-receipt number** highlighted in blue for more details.

elect Login Type * ogin ID * -Receipt No. *	Organisation MDA001 GA/1901/C000003	1000000000000000000000000000000000000	istered Login ID/ACRA Number)		
	on List - Total Number of Rec		Search		
receipt No. Compa		Video Game Submiss	sion Details	Prev Receipt No	GA/1901/C000003U
	Name MDA - MEDIA DEVELOPMENT AUTHORITY		10/01/2019	Request Date	GAUTSOTICOCOUSC
	TEST ADD	Subm. Status Title	Allocated VIDEOGAME TEST REV	ERT SUBMISSION	
			Allocated VIDEOGAME TEST REV	and the second	il.

Step 5: Click on the 'Expand All' to view all details of the submission.



3.2 Online payment using eNETS

Step 1:

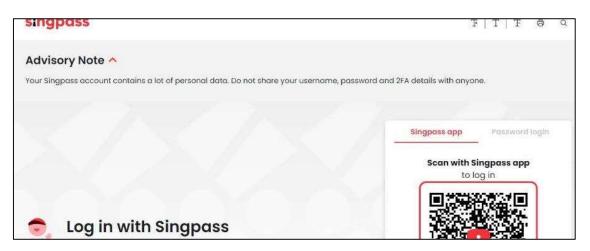
Log on to the IMDA website at

http://imdaonline.imda.gov.sg/OnlineServices/indexInet1.aspx, scroll down to the 'Video Game Classification Services' section and click on '**Status Enquiry on** Video Game Submission'



Step 2:

Log in using Singpass, which automatically validates with Corppass to sign in



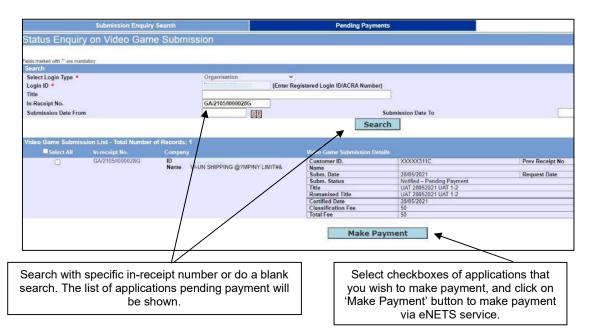
Step 3:

There are 2 tabs on top of the enquiry page. The first tab is for 'Submission Enquiry Search' and the other tab is for 'Pending Payment'.

Submission Enquiry Search			Pending Payments
Status Enquiry on Video	o Game Submission		1
Fields marked with * are mandatory Search			
Select Login Type * Login ID * In-Receipt No. *	Organisation	(Enter Registered Login	In ID/ACRA Number)
			Search
Video Game Submission List - Tota	I Number of Records:		
		/ the 'Pending nent' tab	

Step 4:

Enter the in-receipt number that was generated when you submitted your declaration for the game or simply click on the 'Search' button.



Step 5:

Once payment has been completed, you can print or save a PDF copy of the payment receipt, or return to the Status Enquiry screen to check on the rating of the game.

Video Game Submission F	dymon		
Payment is successful. You may ch	eck the status of the submission and print the c	ertificate for these su	Ibmission under
the 'Status Enquiry of Video Game	Submission' Option in IMDAOnline by Clicking t	he 'Go to Enquiry' But	tton below.
Payment Receipt Details			
Transaction ID	VGSP20210625142237		
Payment Timestamp	2021-06-25 14:22:49		
Amount Paid	50.00		
Receipt No	JNX20210625142249		
Status	Success		
		Go to Enquiry	Print Payment Receipt

Step 6: Go to 'Submission Enquiry Search' and enter the in-receipt number to check the details and print the certificate for the approved game.

Video Game Submissi	on Details
Expand All Close All	
	Print Certificate Listing
E Customer	
🗉 Submission	
I Title	
® QA	
-	Print Submission Receipt Print Payment Receipt Back
	This Submission Receipt
	Click here to print the certificate for the
	approved game.

4.0 Search for title on the video games database

Step 1:

Go to the IMDA website at

http://imdaonline.imda.gov.sg/OnlineServices/indexInet1.aspx, scroll down to the 'Video Game Classification Services' section and click on 'Search for Game Ratings'



Step 2:

Type in the search keyword, optional platform filters, and click 'Search'.

Search for Game Ratings				
Page 1 of 1				
Please specify the search criteria below. Title Search				
litte				
	Game Boy Advance			
Platform	GameCube			
	Macintosh			
	Nintendo DS			
	Nintendo 3DS			
	New Nintendo 3DS			
	Nintendo Wii			
	Nintendo Wii U			
	□ PC			
	Sony Playstation 1			
	Sony Playstation 2			
	Sony Playstation 3			
	Sony Playstation 4			
	Sony Playstation Portable (PSP)			
	Sony PS Vita			
	□ Xbox			
	C Xbox 360			
	Xbox One			
	Others, please specify			
Rating				
Search Reset				

Step 3: Review the search results.

	PC				
Platform	Sony Playstation 1				
	Sony Playstation 2	Sony Playstation 2			
	Sony Playstation 3				
Sony Playstation 4					
Sony Playstation Portable (PSi					
	Sony PS Vita				
Xbox					
	C Xbox 360	□ Xbox 360			
	Xbox One	Xbox One			
	Others, please specify	Others, please specify			
Rating		~			
_		Search	Reset		
		odulon			
Video Como Liot. Tot	al Number of Records: 1				
VideoGame List - Tota	al Number of Records. 1				
Index No.	Title	Title Details			
	GRAND THEFT AUTO V	Romanised Title	GRAND THEFT AUTO V		
10/0/1000103	GRAND THEFT AUTO V	Also Known As	GRAND THEFT AUTO V GRAND THEFT AUTO 5 / GTA V / GTA 5		
			TAKE 2/ROCKSTAR GAMES/ROCKSTAR NORTH		
		Year of Release	2013		
		Region	Asia,USA		
		Decision	Approved		
		Platform	PC, Sony Playstation 3, Sony Playstation 4, Xbox 360, Xbox One		
		Rating	Mature 18		
		Consumer Advice	MATURE THEMES, VIOLENCE AND COARSE LANGUAGE		
Rate this e-service					
		Tate i			

... end ...

SUBMISSION GUIDELINES FOR VIDEO GAMES

IMDA has drawn up basic guidelines (which may be revised from time to time) to facilitate the submission process for video games. For proper assessment and classification of the video game, applicants are advised to submit complete applications with all the necessary and correct information required.

Submission Timeframe

1 Depending on the nature of the content in a video game, the applicant may be prompted by the system or via email to submit rating materials for evaluation. The service standards will commence from the next working day after all requested rating materials are submitted completely and in full.

- (a) Submissions where rating materials are NOT required:
- For video games that are deemed generally innocuous, and/or do not contain mature content, IMDA will not request the submission of rating materials.
- IMDA will process the declaration of the video game within 2 working days.
- (b) Submissions where rating materials are required:
- For video games that are deemed to contain mature content, or where there is insufficient information available to ascertain the rating, IMDA will request rating materials to be submitted for assessment.
- IMDA will process the submission and approve the video game within 10 working days.
- For submissions under Premium Service priority request, IMDA will process and approve the video game within 5 working days. Premium service submissions will only be accepted if full evaluation materials can be provided for assessment (i.e. documents, scripts and gameplay video declaring and showing all pertinent content in the game).

2 Applicants should submit their applications 30 days before the intended date of distribution. This will allow sufficient time for classification ratings and advisories to be included in publicity materials and advertisements.

3 Please also note that if the content of the video game is controversial and requires further consultation, including with the Films Consultative Panel (FCP), more time will be required for assessment. The above service standards will not apply to such submissions.

Basic Guidelines for Rating Materials

4 Rating materials typically consist of videos and documents declaring all pertinent content that can be found in the game. These include, and are not limited to:

- Gameplay video recording;
- Detailed submission documents describing the synopsis of the game and all classifiable elements within the game;
- Dialogue scripts;
- Audio clips;
- Screenshots;
- Final copy of the video game, playable on a retail version console (i.e non-debug console).

5 To avoid any delay and submission rejection, applicants are advised to check their rating materials on the following aspects before submitting to IMDA.

(a) Online Submission

- No submission of rating materials will be accepted for classification unless accompanied by a fully-completed Submission Form made through IMDA Online.
- The online submission form must be correctly filled with the required information such as *Title, Region, Format* and *Developer/Publisher*.
- The title declared in the submission system must be the correct and <u>original title</u>⁴ as found in the video game.
- The romanised title (in English alphabet) should be provided in the 'Romanised Title' field, if the original title is in a foreign script.

(b) Technical Quality

- The applicant must ensure that all discs and files submitted are readable and free of errors.
- The picture and sound quality of video footage must be clear and good. The audio and visuals must be in sync.
- The video must not be obscured by any watermarks. Watermarks should not be splashed across the centre of the screen.

(c) Content of Submission

- The rating materials submitted should contain and highlight all scenes with mature or strong content that can be found in the game.
- The content submitted, ie. video footage, audio clips, screenshots, dialogue scripts and any other content documents should be representative of the final content, and should not contain any raw or pre-production footage or content.
- If rating materials are not available, a final copy of the game would have to be submitted for evaluation.

⁴ Original Title = Original wordings/punctuations/notations in the original language.

ANNEX B1

Rating Label for MATURE 18 (M18) Video Games

The classification label comprises the **rating marking**, and must be affixed to 'M18' video games meant for distribution.

M18 Marking (downloadable as image files at the IMDA website)



Colour: Pantone 1655C

Colour Values: RGB – R255 G90 B0 CMYK - 79M 100Y

Font: Myriad Pro Bold



Colour: Pantone Black C

Colour Values: RGB - R45 G41 B38 CMYK - 63C 62M 59Y 94K

Font: Myriad Pro Bold

SELF-PRINT RATING LABEL SAMPLE

Under 'Print' > 'Printer Properties' > 'Basic' settings, set 'Zoom' to 'Manual' & '100%' instead of 'Auto', to ensure your printout is close to actual size.

Label Dimensions

Width – 2.00 cm Height – 1.30 cm



For details on the affixing of classification labels, you may refer to the 'Films (Classification And Licensing) (Amended) Regulations 2021' on the IMDA website.

ANNEX B2

Rating Label for ADVISORY 16 Video Games

The classification label comprises the **rating marking** <u>and</u> **consumer advice**, and must be affixed to Advisory 16 video games meant for distribution.

ADV16 Marking (downloadable as an image file at the IMDA website)



Colour: Pantone Black C

Colour Values: RGB - R45 G41 B38 CMYK - 63C 62M 59Y 94K

Font: Myriad Pro Bold

Consumer Advice

Suitable For 16 & Above

SELF-PRINT RATING LABEL SAMPLE

Under 'Print' > 'Printer Properties' > 'Basic' settings, set 'Zoom' to 'Manual' & '100%' instead of 'Auto', to ensure your printout is close to actual size.

Consumer Advice – 'Suitable For 16 & Above'

Font: ARIAL

Font Style: Bold

Font Size: 9

Label Dimensions

Width – 3.20 cm

Height - 1.30 cm



For details on the affixing of classification labels, you may refer to the 'Films (Classification And Licensing) (Amended) Regulations 2021' on the IMDA website.

Page 36 of 38

The following sections are excerpts from the 'Films (Classification and Licensing) (Amendment) Regulations 2021'

Affixing classification label

8. For the purposes of section 18(5)(b) of the Act, before a copy of a classified film is distributed, a classification label in respect of the film must be affixed to every copy of that film as follows:

(a) the classification label must be affixed on any exterior part of —

- (i) the storage device in which a film is stored;
- (ii) the container in which a film or the storage device in sub-paragraph(i) is contained inside; or
- (iii) where a container mentioned in sub-paragraph (ii) is contained in one or more larger containers, the largest container in addition to subparagraph (ii);
- (b) the classification label must be so displayed that
 - (i) the classification marking or alternative classification marking (whichever is applicable) on it is clearly legible; and
 - (i) the typeface and colours are prominent and easily distinguishable from any other information, diagram or image with which the classification marking or alternative classification marking (whichever is applicable) is displayed;
- (c) the classification label must not be obscured by other material displayed on the storage device or container for the film.

Display of consumer advice

9. For the purposes of section 21(6) of the Act, any consumer advice relating to a classified film which is distributed must be displayed as follows:

- (a) the consumer advice must be affixed on any exterior part of
 - (i) the storage device in which a film is stored;
 - (ii) the container in which a film or the storage device in sub-paragraph(i) is contained inside; or
 - (iii) where a container mentioned in sub-paragraph (ii) is contained in one or more larger containers, the largest container in addition to subparagraph (ii);
- (b) the consumer advice must be so displayed that its contents are clearly legible, prominent and easily distinguishable from any other information, diagram or image with which the consumer advice is displayed;
- (c) the consumer advice must not be obscured by other material displayed on the storage device or container for the film.